ANGUS REID NSTITUTE

Canada's Non-Profit Foundation Committed to Independent Research

Reshaping Communities: Discontent with community design drives a push for more inclusive architecture

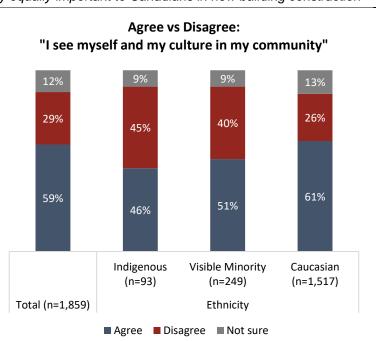
Accessibility, aesthetics, and sustainability equally important to Canadians in new building construction

April 11, 2022 – Canada's population dynamics have been changing in recent years, as the COVID-19 pandemic has drawn many Canadians <u>away from urban</u> <u>centres</u> and closer to smaller cities and rural spaces. This realignment, for many, has been an opportunity to assess what matters to them in a built environment, and whose voices are being heard in development decisions as the future unfolds.

For their part, Canadians see many areas with room for improvement.

Indeed, a new study from the nonprofit Angus Reid Institute – in partnership with <u>Rise For</u> <u>Architecture</u> – finds Canadians asking for more from their decisionmakers and those involved in development in ensuring that public spaces are indeed for everyone.

Canadians are near-unanimous that accessibility (96%), aesthetic beauty (92%), and sustainability (90%) should be prioritized in new buildings in their community. Further, three-quarters say that the culture and heritage of the community should be a key consideration.



METHODOLOGY:

The Angus Reid Institute conducted an online survey from January 20 – 24, 2022 among a representative randomized sample of 1,859 Canadian adults who are members of <u>Angus Reid Forum</u>. For comparison purposes only, a probability sample of this size would carry a margin of error of +/- 2 percentage points, 19 times out of 20. Discrepancies in or between totals are due to rounding.

The survey was conducted in partnership with <u>the Rise for Architecture</u> and paid for jointly by ARI and Rise. Detailed tables are found at the end of this release.

While Canadians agree on their priorities to a large degree, they are less united in the idea that developments are currently well planned and executed. Half say that development in their community is poorly planned (51%) and just 47 per cent admire the architecture where they live. Also notable are the voices of visible minorities and Indigenous, who are far less likely than Caucasian Canadians to say that they see themselves and their culture in the community.

Canadians are much more likely to say that development in their community reflects what developers want (51%) rather than what the people living in the space would like to see (10%). Further, those who have taken part in planning consultations are the minority and are more likely to say that they feel their voice was ignored rather than heard when they did take part. Those with lower levels of household income are less likely to have taken part in these types of discussions.

CONTACT:



More Key Findings:

- For those who have not taken part in any community development consultations 54 per cent of Canadians – the most common reasons for non-participation are lack of information (42%) and cynicism (37%) – they didn't feel their voice would make a difference.
- Canadians are overall more likely to say that their communities are developing too fast rather than too slowly. These views are most pronounced in Metro Vancouver and the GTA.
- One-quarter (24%) of Canadians give their community a grade a 'A' or 'B' for including diverse voices in the planning process. 28 per cent offer a 'C' while one-in-five (21%) say their community deserves a 'D' or an 'F'.
- Accountability around decision-making is an emerging theme from this research. Canadians are
 widely supportive of having a figure—a chief architect or similar title—with whom guidance on the
 quality of design decisions would lie.
- Admiration for architecture varies considerably across the country. In Quebec, 57 per cent of residents admire the aesthetic composition of their communities, while in Alberta just 38 per cent say this the lowest regional mark.

About ARI

The **Angus Reid Institute (ARI)** was founded in October 2014 by pollster and sociologist, Dr. Angus Reid. ARI is a national, not-for-profit, non-partisan public opinion research foundation established to advance education by commissioning, conducting and disseminating to the public accessible and impartial statistical data, research and policy analysis on economics, political science, philanthropy, public administration, domestic and international affairs and other socio-economic issues of importance to Canada and its world.

About Rise for Architecture

Rise for Architecture is a national, volunteer-led committee of architects, educators, advocates and organizations that regulate the architectural profession in Canada. Since 2016, they have been hosting conversations to learn what Canadians want and need in their communities. Their findings will be shared with a series of actions and objectives to improve the processes and policies that shape how Canada's communities are built. The end goal? To empower the building sectors, educators, and governments to create inclusive, sustainable and inspiring communities for all Canadians.

INDEX

Part One: Canadian Communities: Priorities and appraisals

- Safety and affordability are key
- Residents see room for improvement on a number of fronts
- New buildings should prioritize accessibility, sustainability and aesthetics
- Three-quarters say culture and heritage are important aspects of development

Part Two: Development and decision-making

• Half say development in their community is poorly planned



Page 3 of 22

- Do Canada's communities reflect those who live there?
- Fewer than half admire their community's architecture
- Gauging the pace of development
- Half are dissatisfied with development decision-making in their community

Part Three: Engagement and improvement in development

- Majority say communities' needs are not being met by recent development
- Many have taken part; few feel they have made an impact
- Income a factor in who takes part
- Apathy leads significant number to defer participation
- Improved accountability for quality of community design

Part One: Canadian Communities: Priorities and appraisals

The COVID-19 pandemic disrupted many elements of society beyond health. One of the most prominent impacts has been a significant reorganization for office workers, as many started working from home – first temporarily and for many, more <u>permanently</u>.

The office tower-home office re-balance made waves in the real estate market, as home workers moved to more affordable locales. <u>Statistics Canada's 2021 Census</u> showed a reversal in the long-standing population decline in the Maritimes, <u>as many from other provinces such as Ontario</u> moved their home office east. In 2021, for the first time on record, <u>rural populations outgrew urban ones</u>.

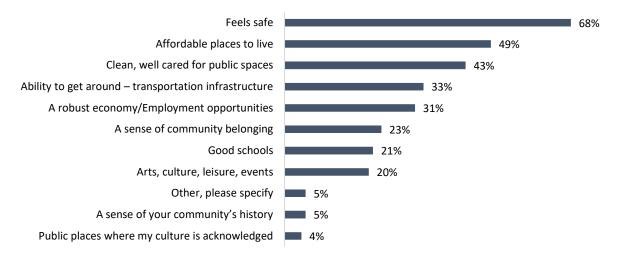
City planners and builders are facing new opportunities in many communities, buoyed by new arrivals and new demand for services. In order to understand what Canadians are seeing in their communities and expecting in the years ahead, the Angus Reid Institute and Rise for Architecture spoke to nearly 2,000 people across the country about this issue.

Safety and affordability are key

Many of the most key expectations from communities are foundational. Two-thirds (68%) say safety is a top factor in what makes a good community, while cleanliness (43%) is another high-ranking priority for two-in-five. With work opportunities becoming increasingly remote, fewer Canadians rank employment opportunities (31%) and transportation infrastructure (33%) as being key factors in what makes a good community. Notably, as housing prices soar into the stratosphere in many communities – including those not traditionally affected by real-estate booms, half of Canadians (49%) say affordability is a top-three asset for a good place to live.



Lots of factors go into creating a good city or community. Here is a list of several different assets. Please select the 3 that are most important to YOU personally: (All respondents, n=1,859)

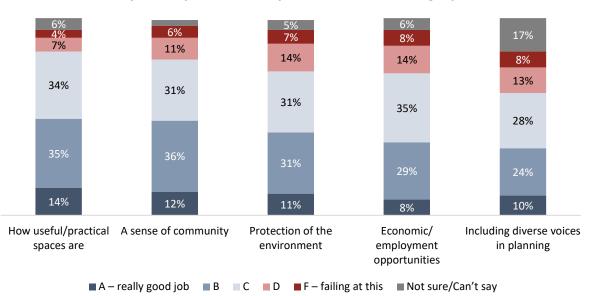


Residents see room for improvement on a number of fronts

With their priorities in mind, Canadians were asked how they would grade the community where they live on five key factors: the practicality of spaces, a sense of community, environmental protection, economic opportunities, and including diverse voices in planning. For all items canvassed few Canadians offer an 'A' grade and in no area do a majority offer a 'B' or higher. Canadians offer the least amount of praise for their community's inclusiveness when it comes to planning:



Page 5 of 22



Regardless of how important you think it is, for each of the following, how would you rate your community on each of the following aspects...

This appraisal varies across the country. Quebecers offer their communities high grades on practicality, belonging, and environmental protection – each measure gets an 'A' or 'B' from at least half of Quebec residents. Praise isn't as high across the rest of the country, but at least two in-five in all other regions offer high grades for their communities on useful spaces and sense of community belonging.

Residents in Ontario are most critical of their community's ability to use space practically and to operate with sound environmental protection:



Page 6 of 22

Regardless of how important you think it is, for each of the following, how would you rate your community on each of the following aspects										
(Unweighted sample sizes)	Grade	Region								
		BC (n=322)	AB (n=260)	SK/MB (n=112)	ON (n=675)	QC (n=385)	ATL (n=105)			
How	A/B	45%	47%	40%	48%	56%	45%			
useful/practical spaces are	C/D/F	45%	50%	49%	57%	47%	35%			
A sense of community	A/B	49%	43%	44%	45%	54%	53%			
	C/D/F	48%	48%	54%	52%	52%	40%			
Protection of	A/B	47%	42%	34%	38%	50%	37%			
the environment	C/D/F	52%	48%	53%	61%	56%	46%			
Economic/	A/B	44%	32%	31%	36%	41%	29%			
employment opportunities	C/D/F	57%	50%	62%	64%	59%	51%			
Including	A/B	41%	37%	27%	31%	33%	34%			
diverse voices in planning	C/D/F	49%	46%	49%	53%	52%	45%			

There is also a variance in report cards across Canada's major urban centres. Suburban Torontonians offer their communities higher grades on all five measures than their urban core counterparts. A majority of Montrealers award 'A's and 'B's to their communities on a sense of belonging, the only urban centre where that's the case.

Meanwhile, rural Canadians express higher satisfaction when it comes to their communities' sense of belonging (60% 'A' or 'B') and stewardship of the environment (51%) than urban ones (46%, 41% respectively). Canadians outside of urban centres are, however, much less satisfied with the economic opportunities where they live:



Page 7 of 22

Regardless of how	importan	nt you thinl		each of the ne followin			d you rate y	our com	munity on	each of
(Sample sizes; unweighted for cities, weighted for urban/rural)	Grade	Cities							Urban/Rural	
		Metro Van (206)	CGY (97*)	EDM (105)	OTT (86*)	TO 416 (191)	TO 905 (181)	MTL (210)	Urban (1,617)	Rural (242)
How useful/practical spaces are	A/B	45%	52%	46%	46%	43%	62%	55%	49%	46%
	C/D/F	45%	47%	43%	53%	43%	53%	34%	46%	45%
A sense of community	A/B	43%	41%	43%	47%	39%	45%	51%	46%	60%
	C/D/F	48%	53%	58%	55%	46%	59%	48%	50%	37%
Protection of the	A/B	40%	37%	43%	33%	24%	44%	43%	41%	51%
environment	C/D/F	52%	54%	54%	53%	61%	69%	52%	54%	45%
Economic/	A/B	37%	26%	39%	45%	33%	41%	37%	38%	29%
employment opportunities	C/D/F	57%	59%	65%	56%	45%	59%	49%	56%	67%
Including diverse	A/B	41%	34%	35%	29%	31%	37%	35%	34%	27%
voices in planning	C/D/F	49%	47%	44%	50%	51%	56%	46%	49%	55%

*Smaller sample size, interpret with caution

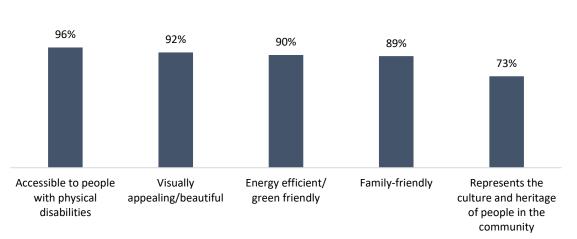
New buildings should prioritize accessibility, sustainability and aesthetics

Canadians are keen on making their communities accessible, as past studies done by ARI in partnership with the Rick Hansen Foundation have shown. In <u>a recent study</u>, nine-in-ten (92%) said taxpayer funded projects should be held to the highest accessibility standards, while three-in-five (62%) said public spaces should be as universally accessible for everyone whenever it is possible.

Related: <u>Canadians emphatic that post-pandemic recovery should be inclusive of those living with</u> <u>disabilities</u>

Those findings are reflected in these more recent data, as well. Canadians are near unanimous in their belief that new buildings should be accessible to people with disabilities (96%), as well that new buildings are beautiful (92%), energy efficient (90%) and family-friendly (89%). Fewer Canadians believe representing the culture and heritage of people in their community is important, but this measure too is still widely supported (73%):

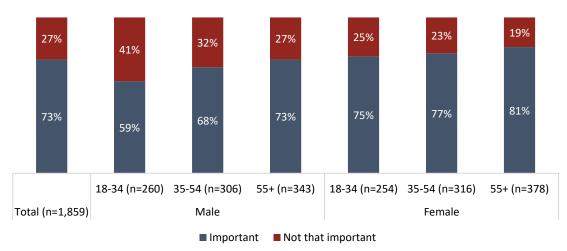




How important (if at all) would it be to you that this new building meet each of these following criteria: (All respondents, n=1,859)

Three-quarters say culture and heritage are important aspects of development

Overall, while three-quarters of Canadians say culture and heritage is an important aspect to consider when a new building is built in their community, men and women have different opinions on how important it is. Men, and those younger than 35 in particular, are less likely than women to believe it is important, but still a majority across all demographics say local culture is a key consideration:

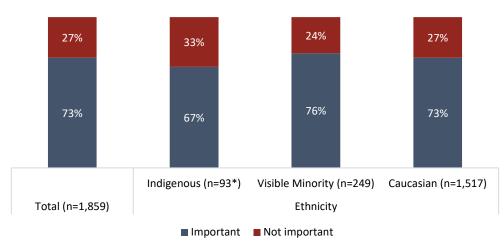


Importance in construction of a new building in your community: "Represents the culture and heritage of people in the community"

Nonetheless, this is an aspect of community development that a firm majority of Canadians feel is important – at least two-thirds across each ethnicity grouping say this:



Page 9 of 22



Importance in construction of a new building in your community: "Represents the culture and heritage of people in the community"

*Smaller sample size, interpret with caution

Part Two: Development and decision-making

Development is an often contentious issue in communities, as priorities of developers butt against those of residents. There are numerous factors to consider, including economic opportunities, transportation, environmental impacts, and the needs and desires of nearby residents. Projects can take years to go from planned to collecting citizens' feedback to under construction to built.

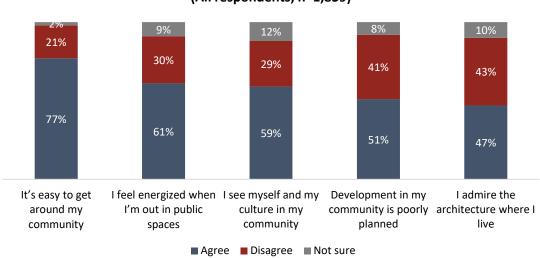
Half say development in their community is poorly planned

For many Canadians, it appears that first step in the process is often inadequately performed. Half (51%) say development in their community is poorly planned. Two-in-five lean the other way and feel that these decisions are made in a satisfactory fashion.

Other aspects of this discussion fall out from planning. Canadians are generally positive about moving around in their communities – three-quarters say this aspect of life is easy – but the population is divided close to evenly about the ultimate aesthetic appeal of the buildings they see and the spaces they occupy:



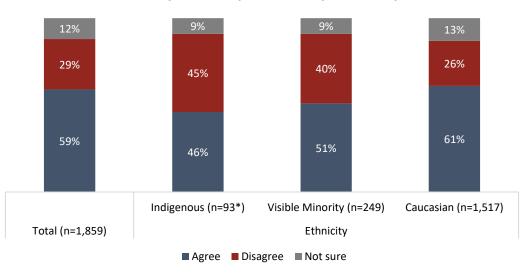
Page **10** of **22**



Agree vs Disagree for each statement (All respondents, n=1,859)

Do Canada's communities reflect those who live there?

Three-in-five Canadians look around at where they live and feel that they see themselves and their culture in what surrounds them. This is not the case for everyone, however. For Caucasian Canadians, twice as many feel represented in their community as don't. While a majority of visible minorities say they see their culture in their community, two-in-five disagree. Indigenous respondents are more divided, with as many saying they feel represented as saying they do not:



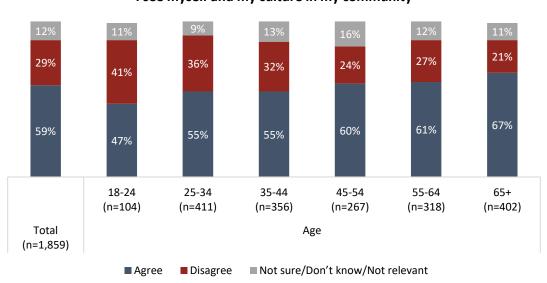
Agree vs Disagree: "I see myself and my culture in my community"

*Smaller sample size, interpret with caution



Page 11 of 22

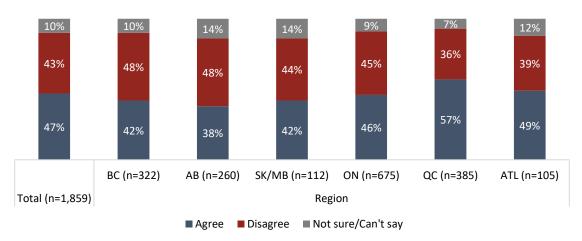
Younger Canadians, too, are less likely to feel they see themselves in their community. Whether this is from <u>elevated expectations</u>, or the fact that they tend to be more consistently <u>mobile</u>, two-in-five (41%) 18- to 24-year-olds say they don't feel their culture is represented in their community. This is nearly twice the number of those over the age of 65 who say the same:



Agree vs Disagree: "I see myself and my culture in my community"

Fewer than half admire their community's architecture

Architecture is a more contentious issue for Canadians, who are split as to whether or not they admire the buildings in their community or not. Canadian architecture <u>does have its critics</u>, but Quebec residents stand out amongst the rest of the country in terms of aesthetic appreciation:



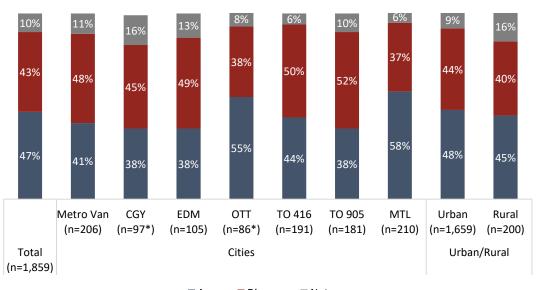
Agree vs Disagree: "I admire the architecture where I live"



Page 12 of 22

However, Ottawa and Montreal stand apart for the higher grades each city gets from their residents. Ottawa residents have the federal buildings which provide a unique look. For Montreal, there is a legacy of design excellence codified with a bureau de design and the <u>2030 Agenda for Quality and Exemplarity</u> in <u>Design and Architecture</u>, which sets a high bar for projects in the city.

Western Canadians in the urban centres of Vancouver, Calgary and Edmonton offer more criticism than praise:



Agree vs Disagree: "I admire the architecture where I live"

🗖 Agree 📕 Disagree 🔳 Not sure

*Smaller sample size, interpret with caution

Gauging the pace of development

Aesthetics are one consideration, but pace is another. Canada's population is growing <u>at the fastest pace</u> of any 'group of seven' nation and the build of new houses is not keeping pace. This is one of the reasons why housing prices have <u>continued to climb this century</u>.

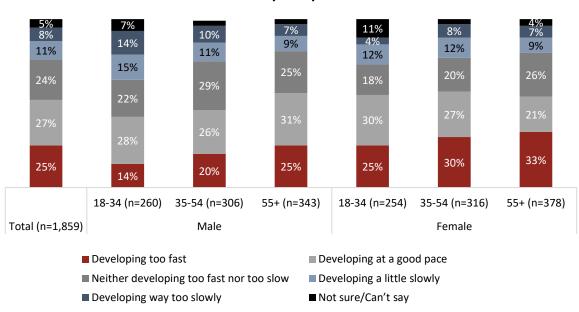
Long-time residents are impacted by changes to their community, whether by the <u>obstructed views or</u> <u>increased traffic</u> that further development brings, while others benefit from the new growth and opportunity that community enhancements can deliver.

Canadians are more likely to believe development is happening too quickly in their communities than the opposite. One-quarter (25%) say development is happening too fast where they live, compared to the one-in-five (18%) who say it is instead happening too slowly. However, the largest group, 27 per cent, are satisfied with the pace of local development.

Younger Canadians are much more likely to be impacted by the housing crunch, and many see development happening at pace too slow for their liking. Women are more likely than men to say their communities are growing too quickly, including a plurality of women over the age of 34:



Page 13 of 22

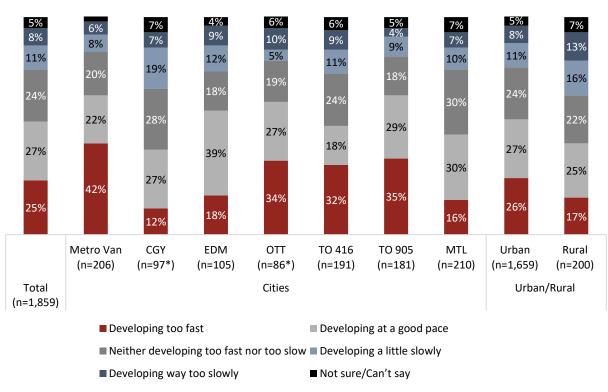


Thinking about your community over the past five years or so would you say it is...

Urban Canadians are more likely to feel development is happening too quickly, while rural residents are more likely to feel development is too slow. Metro Vancouver is growing faster than Montreal or Toronto, with <u>its population increasing</u> by 7.3 per cent from 2016 to 2021. With that in mind, Vancouverites are the most likely of any urban Canadian to say development is happening too quickly, at two-in-five. In Ontario, one-third in Ottawa and both Toronto's core and suburbs also believe is happening too quickly:



Page 14 of 22



Thinking about your community over the past five years or so would you say it is...

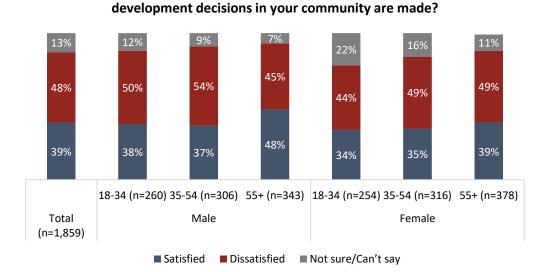
Half are dissatisfied with development decision-making in their community

Canadians are more negative than positive when considering how development decisions get made in their communities. Half (48%) report being dissatisfied with development decision-making, while two-infive say they are satisfied. Satisfaction is highest among men aged 55 and older, the only demographic group where the satisfied outweigh the dissatisfied:

^{*}Smaller sample size, interpret with caution

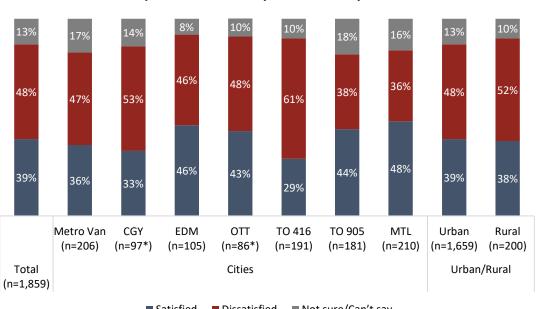


Page 15 of 22



Tell us whether you are satisfied or dissatisfied with the way

Dissatisfaction is more prevalent than satisfaction for most of Canada's major cities. The exceptions are Edmonton – where there are equal numbers offering thumbs up and down – Montreal and the Toronto suburbs, where, notably, there is greater satisfaction than the core neighbourhoods of Toronto:



Tell us whether you are satisfied or dissatisfied with the way development decisions in your community are made?

■ Satisfied ■ Dissatisfied ■ Not sure/Can't say

*Smaller sample size, interpret with caution



Page 16 of 22

Part Three: Engagement and improvement in development

Majority say communities' needs are not being met by recent development

There is an inherent balance between what the people living in Canadian communities want and what developers want to build. Troublingly, for most residents the scales are heavily tilted towards the latter. Three-in-five (57%) say they feel like local development reflects what developers want, while one-in-ten feel like it reflects what citizens want. There are one-in-five (19%) who believe the two interests are represented equally.

The prevailing sentiment that developers are the primary driver of what ultimately materializes in Canadian communities is strongest in Vancouver, where seven-in-ten say development reflects developers' desires rather than community will. That is the opinion of at least half of all residents in Canada's other major cities, but Montrealers are the least likely to agree. There, instead, one-quarter (24%) feel the needs of the community are balanced with developers', the most of any major urban centre:

	Wh	ich of the	following	statements	would yo	u say you	agree with n	nore?			
(Sample sizes: cities unweighted, urban/rural weighted)	Total (1879)	Cities								Urban/Rural	
		Metro Van (206)	CGY (97*)	EDM (105)	OTT (86*)	TO 416 (191)	TO 905 (181)	MTL (210)	Urban (1,617)	Rural (242)	
I feel like development in my community reflects what developers want	57%	70%	52%	56%	68%	72%	57%	49%	60%	42%	
I feel like development in my community reflects what people living here want	10%	6%	9%	12%	6%	6%	14%	15%	10%	13%	
Both, close to equally	19%	14%	20%	18%	19%	14%	20%	24%	18%	23%	
Not sure/ Can't say	14%	10%	19%	15%	7%	8%	9%	11%	32%	36%	

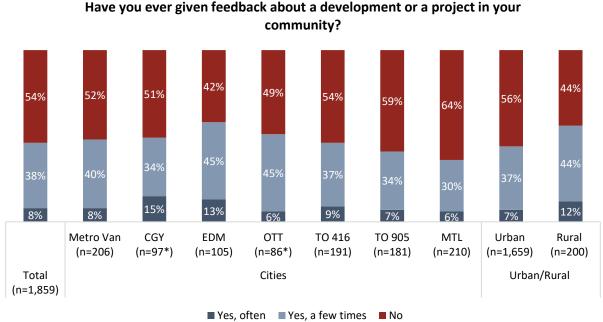
*Smaller sample size, interpret with caution

Many have taken part; few feel they have made an impact

Citizens are often given the opportunity to give feedback to developers' projects in their city before construction starts through public forums and other avenues. A slight majority (54%) of Canadians say they have never done so. Rural Canadians are more likely than urban ones to have offered input, while in



major urban centres, only in Edmonton do a majority say they've weighed in on projects in their community:



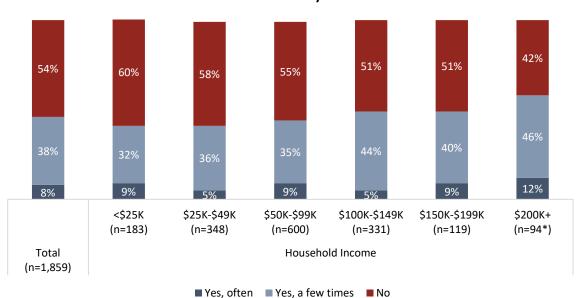
*Smaller sample size, interpret with caution

Income a factor in who takes part

There is evidently a correlation between income and offering feedback about projects in one's community. Three-in-five (60%) in households earning less than \$25,000 annually say they have never done so, while at least half of those earning above \$150,000 annually say they've offered their thoughts on local developments. This suggests a significant opportunity to improve outreach among particular communities in the country:



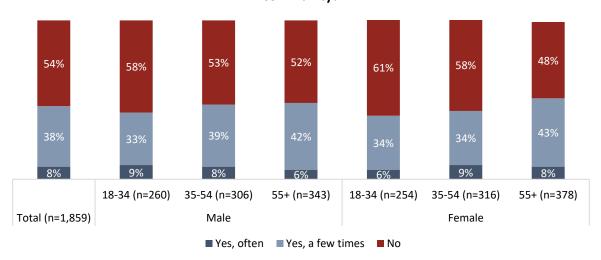
Page 18 of 22



Have you ever given feedback about a development or a project in your community?

*Smaller sample size, interpret with caution

Younger Canadians, too, are less likely to have offered input. Meanwhile, approximately half of older women and men have taken part in consultation of some form:

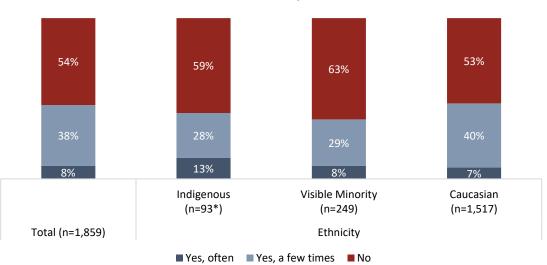


Have you ever given feedback about a development or a project in your community?

Visible minorities are much less likely to have given feedback on developments in their communities. As noted earlier in the report, they are also much less likely to feel like their culture and heritage is reflected when they hold up the mirror to where they live:



Page 19 of 22

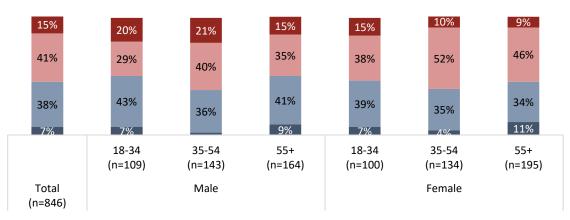


Have you ever given feedback about a development or a project in your community?

*Smaller sample size, interpret with caution

Offering feedback is one matter, but whether it was heard or applied is another.

For those who have weighed in on projects in their community, a majority feel like they weren't listened to. A further two-in-five (38%) felt like their voice was heard, but it didn't make a difference to the final project. Few (7%) felt like they were both heard, and it made a difference.



And did you feel like your voice was heard during this process? (Among those who have given feedback to a development/project)

- Not listened to at all
- No, not really listened to
- Ves, I felt I was listened to, even if it didn't make a difference
- Yes, was heard and felt like I made a difference



Page 20 of 22

Apathy leads significant number to defer participation

For the majority of Canadians who have not offered feedback about developments in their community, many feel like it wouldn't make a difference even if they had (37%). The largest group, two-in-five (42%), say that they haven't been able to find information about projects and have thus, not taken part in offering their opinions. Not having the time to participate is a problem for one-in-five (23%), in addition to 14 per cent who say that consultations are held at inconvenient times:

	Total (n=1,013)	Age and Gender								
			Male		Female					
		18-34 (n=151)	35-54 (n=163)	55+ (n=178)	18-34 (n=154)	35-54 (n=182)	55+ (n=182)			
Hard to find information about project	42%	51%	45%	38%	54%	40%	31%			
Don't think it will make a difference	37%	46%	32%	39%	39%	34%	31%			
Couldn't find time to participate	23%	33%	28%	9%	27%	21%	23%			
Held at inconvenient hours	14%	22%	17%	11%	10%	13%	12%			
Wasn't given enough time to participate	8%	10%	13%	7%	7%	9%	4%			
Other, specify	14%	8%	8%	10%	17%	23%	18%			

Improved accountability for quality of community design

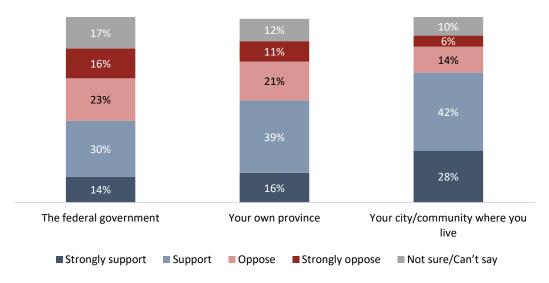
A central guiding hand to be responsible for architecture policy is desired by many Canadians. As outlined above, while half of Canadians do admire their local architecture, there are many who do not. A chief architect would offer a clear mandate and encourage better design decisions at all levels of government.

Canadians are amenable to the idea of a chief architect, especially the closer to their jurisdiction one would be appointed. Seven-in-ten support a chief architect for their local community, while less feel is necessary for their province (56%) or federally (44%). Still, support outweighs opposition at all three levels.

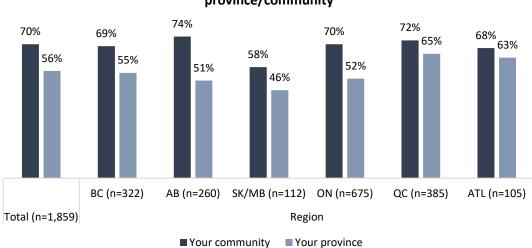


Page 21 of 22

Would you support or oppose the creation of this type of position for the following: (All respondents, n=1,859)



This concept is supported strongly in most regions of the country, particularly at the community level:



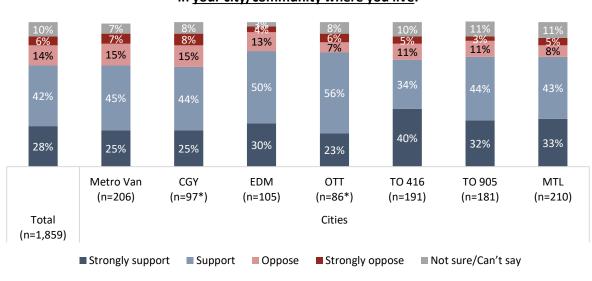
Percentage who support creation of a Chief Architect in their province/community

Across all of Canada's major urban centres a solid majority support the idea of the role a chief architect could play in having a clear mandate for better design decisions.

Support is highest at four-in-five in Ottawa and Edmonton, but at least seven-in-ten in each city included say they are on board with this concept:



Page 22 of 22



Would you support or oppose the creation of a chief architect in your city/community where you live:

*smaller sample size, interpret with caution

For detailed results by age, gender, region, education, and other demographics, click here.

For detailed results by urban centres, click here.